LC INTERNATIONAL JOURNAL OF STEM

Web: www.logicalcreations.org/stem | www.lcjstem.com | DOI: https://doi.org/10.47150

TOURISM SECTOR AND INDIAN ECONOMY: AN EVALUATION FROM 2000 ONWARDS

ADITYA PRASAD SAHOO¹, PhD RESEARCH SCHOLAR KIIT UNIVERSITY

adityasahoo007@gmail.com, https://orcid.org/000-0003-4399-2604

ABSTRACT— In this research paper it is illustrated how the travel and tourism industry boosts the Indian economy. Tourism can be defined as discovering explored or unexplored destinations. It comprises of understanding a different lifestyle, relishing the mouth-watering dishes and rejuvenating oneself. The Indian government has realized this and is therefore working towards achieving a target of 1% inbound tourist arrivals worldwide to India by 2021. The Government of India has started infusing funds into the industry through various schemes and projects like the Swadesh Darshan, Pilgrimage Rejuvenation and Spiritual Augmentation (PRASAD) etc. With the rise in stress and competitive lifestyle, people are ardently searching for alternatives to hit the road and rejuvenate themselves. They mostly opt for religious places as they feel that their, they will receive the peace and calmness they are looking for. There has been a 14% growth in the foreign tourist arrivals in India in 2017. Tourism has significantly helped the country by contributing majorly to the GDP, providing large-scale employment, promoting skilled and unskilled labor and by being a major source of foreign exchange earring. It is quite evident that the travel and tourism industry has achieved a positive growth and that it will further expand to achieve great height.

Keywords— Economic Growth, Foreign Tourism, Receipts growth, Tourism Industry, OLS Method, Indian Economy, Development

I. INTRODUCTION

Travel is imperative for life. It helps us discover new eats, treats, sights and musical beats. It teaches us about new cultures, languages and ways to sustain and adjust to the ways of its inhabitants. It can be said that this is the only thing that when you buy makes you richer both in terms of happiness and knowledge. Travel helps widen our horizons intellectually as well as through expansion of business in foreign borders. The Indian government has realized and understood the potential of the industry and has provided a 100% foreign direct investment to this sector and enabling visitors from foreign lands to invest in India to increase productivity and employment. The tourism industry is a major fuel to the economic growth of Indian and also for other developing economies. It has enhanced in the recent years because of the awareness of the rich cultural heritage of India. In 2017 it was recorded to have had 10.04million foreign tourist arrivals, a 14% hike from the previous year. The Foreign exchange earrings also witnessed a 15.4% rise an Rs1, 77, 874 crores. This was due to the increased usage of the e-Tourist Visa which attracted 1.7 miliion foreign tourist to India and thus, clocking a growth of 57.2%. It also contributed to 8% of the total employment of the country. The GOI has recognized the

ability of the sector and therefore has increased the budgetary provision to Rs 1840.97crores in 2017. It also invested a lot in infrastructure development. The travel and tourism industry is booming and depicts a positive growth opportunity for the economy.

II. LITERATURE REVIEW

Ramphul Ohlan (2017) investigates the relationship between tourism and economic growth for the period 1960-2014. They used various statistical methods to analyze the data and determine its effect. Statistical measures are also used to explain the long-run and short-run effects. Dayananda K.C and Prof D.S Leelavati (2016) explains the fast-growing service sector and also shows a relationship between the Foreign Tourist arrivals and the Net Receipts from travel on Balance of Payments for the period from 2007- 2015. Iqbal B.A and Sami. S (2016) explains a brief of the percentage change of international tourist arrivals with a region-specific segregation for the year 2015. Lateef Ahmed Mir (2005) explains the trend from 1997-2011. It shows how the tourism industry contributed to the economy for the period. Dr. Rajashri Chavan and Dr. Sarang Shankar (2015) show how it progressed from Unbelievable India to Incredible India.

LC INTERNATIONAL JOURNAL OF STEM

Web: www.logicalcreations.org/stem | www.lcjstem.com | DOI: https://doi.org/10.47150

Vijayaragawan (2014) in his paper determines the prospects, challenges, forms and positive impact of the industry.

3. Objectives of the study

- 1. To express the importance of the travel and tourism sector in India.
- 2. To elucidates the opportunities of the tourism sector.
- 3. To exemplifies the contribution to the Indian economy.

III. METHODOLOGY

This study was possible with the support of technology for the purpose of data collection. The secondary source of data was used to collect facts and findings related to the travel and tourism industry. The sources used to collect the data for this study were annual reports, magazines, newspaper article, dissertations and thesis of other scholars.

Scope of tourism industry in India

The total international tourist visits are estimated to reach 30.5 million by 2028, of which maximum shall be for medical purpose. This sector is estimated to reach US\$9 billion by 2020. Along with this there is also a surge in the chain of hotels expanding their presence in India. It is expected to bring in a share of 47% in the Tourism and Hospitality sector by 2020. The Government of India has allowed 100% FDI in the hotel

and tourism sector and enabling a US \$11.39billion FDI from the period of April 2000 to June 2018. The sector has also contributed 9.4% to the GDP in 2017 amounting to INR15.24lakh crore. The travel and tourism industry offers a broad scope of various career opportunities, both in the public and private sector. There is a potential to achieve equitable and significant economic growth provided we tap the opportunities and bring in more innovation and unique experiences. The scope in the Indian Tourism sector is remarkably high.

IV. DATA ANALYSIS & RESULTS

The tourism sector has paved the way to eradicate social evils like unemployment, poor sanitation, underdevelopment etc. It has enhanced political ties and has strengthened the sociopolitical environment. The culture, heritage, lifestyle, food, monuments of the pre-historic era, museums, art galleries etc. attract tourist to India. They come to learn and understand how people from different regions and religions live together in perfect harmony. It can be established that if the resources are utilized wisely the industry has huge potential to obtain economic benefits. It has the competence to increase its visitor spending, exports, foreign tourist arrivals, domestic tourist visits to boost the economy.

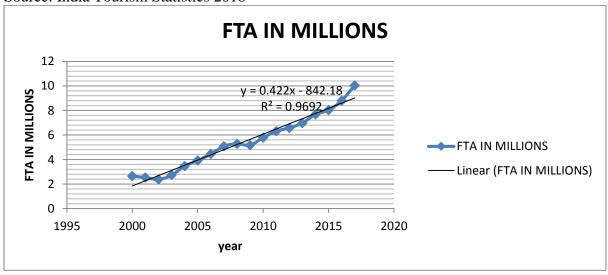
Growth of FTA (Foreign Tourist Arrivals) and FEE (Foreign Exchange Earnings) from the year 2000 to 2017

Year	Foreign To	urist Arrivals	Foreign Exchange Earnings				
	Millions	Growth (%)	In corers	Millions	Growth (%)		
2000	2.65	6.7	15626	3460	20.7		
2001	2.54	-4.2	15083	3198	-3.5		
2002	2.38	-6	15064	3103	-0.1		
2003	2.73	14.3	20729	4463	37.6		
2004	3.46	26.8	27944	6170	34.8		
2005	3.92	13.3	33123	7493	18.5		
2006	4.45	13.5	39025	8634	17.8		
2007	5.08	14.3	44362	10729	13.7		
2008	5.28	4	51294	11832	15.6		
2009	5.17	12.2	53754	11136	4.8		
2010	5.78	11.8	66172	14490	23.1		
2011	6.31	9.2	83036	17707	25.5		
2012	6.58	4.3	95607	17971	15.1		
2013	6.97	5.9	107563	18397	12.5		
2014	7.68	10.2	120367	19700	11.9		

Web: www.logicalcreations.org/stem | www.lcjstem.com | DOI: https://doi.org/10.47150

2015	8.03	4.5	134844	21013	12
2016	8.8	9.7	154146	22923	14.3
2017	10.04	14	177874	27310	15.4

Source: India Tourism Statistics 2018



SUMMARY OUTPUT	Γ							
Regression Sta	tistics							
Multiple R	0.98448							
R Square	0.9692							
Adjusted R Square	0.967275							
Standard Error	0.41398							
Observations	18							
ANOVA								
	df	SS	MS	F	Significance F			
Regression	1	86.28676207	86.2868	503.485	1.6125E-13			
Residual	16	2.742065703	0.17138					
Total	17	89.02882778						
	Coefficients	Standard Error	t Stat	P-value	Lower 95%	Upper 95%	Lower 95.0%	Upper 95.0%
Intercept	-842.1758	37.77507466	-22.294	1.8E-13	-922.25534	-762.0962	-922.255342	-762.096182
Year	0.422012	0.018807542	22.4385	1.6E-13	0.38214218	0.4618826	0.38214218	0.461882592

Using the OLS Model:

$$Y = \alpha + \beta x$$

$$y = 0.422x - 842.18 R^2 = 0.9692$$

The equation derived from the data is Y = 0.422x - 842.18

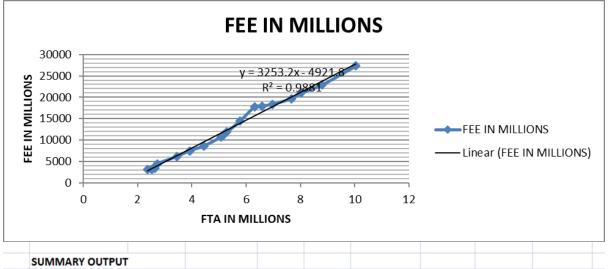
$$R2 = 0.9692$$

The independent variable – Time and the dependent variable – FTAs are moving in the same direction, indicating a positive relationship between the time and FTA's. The R Square value also testifies that there is a positive relationship between the two. It states that approximately 97% of the FTA's depends on

time. As the years keep going by the FTA keeps increasing, keeping the other factors constant. It also states that there will be a minimum 0.422 million rises in the number of foreign tourists arriving in India every year.

Web: www.logicalcreations.org/stem | www.lcjstem.com | DOI: https://doi.org/10.47150

Analysis of the Foreign Tourist Arrivals and Foreign Exchange Earrings



SUMMARY OUTPUT	Г							
Regression Sto	ntistics							
Multiple R	0.9940563							
R Square	0.988148							
Adjusted R Square	0.9874073							
Standard Error	840.41759							
Observations	18							
ANOVA								
	df	SS	MS	F	Significance F			
Regression	1	942196203.9	9.4E+08	1333.99	7.68645E-17			
Residual	16	11300827.72	706302					
Total	17	953497031.6						
	Coefficients	Standard Error	t Stat	P-value	Lower 95%	Upper 95%	ower 95.0%	Upper 95.0%
Intercept	-4921.814	523.1457188	-9.4081	6.4E-08	-6030.83327	-3812.795	-6030.833	-3812.7945
FTA	3253.1594	89.0696628	36.5238	7.7E-17	3064.34018	3441.979	3064.3402	3441.9787

Using the OLS Model:

 $Y = \alpha + \beta x$

Y=3253.2x-4921.8

R2 = 0.9881

The equation derived from the data is Y=3253.2x - 4921.8

R2 = 0.988

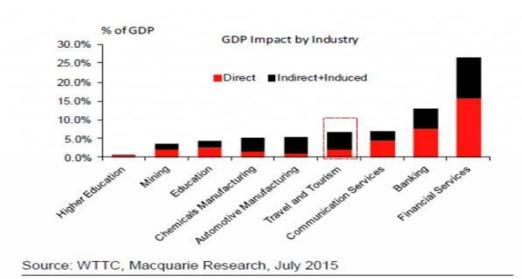
From the above graph it can be determined that the FEE's increases with an increase in FTA's. There is a direct relationship between the two. The R Square is 98% which signifies that the proportion of variation between the FTA's and FEE's is significantly high. It also means that FEE's are 98% dependent on the tourist arrival, keeping others parameters constant. It can therefore be noted that the foreign tourist helps in increasing our national receipts which are

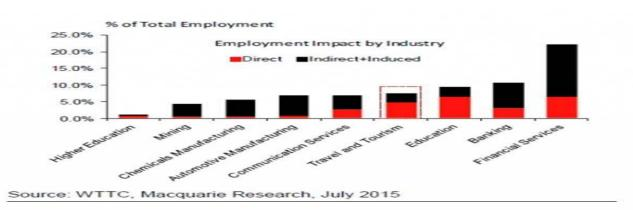
foreign exchange earrings. It also shows from the above equation that there will be a minimum \$3253.2 million increase with each additional foreign member arriving. The Foreign Exchange Earnings (FEE) for the year 2016 was \$22923millions whereas 2017 witnessed a FEE of \$27310million which is a 15.4% growth higher than the growth of 2016 which was 14.3%.

Web: www.logicalcreations.org/stem | www.lcjstem.com | DOI: https://doi.org/10.47150

8. Impact of tourism sector on GDP and employment in India

Since the tourism industry has the potential to provide services to the society, it also has the capability to generate fund and contribute to countries GDP.

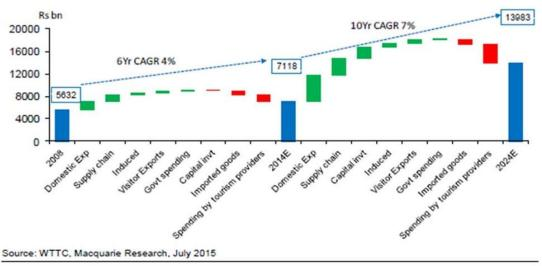




This study proves to be beneficial in order to know prospects, sustainable development, potentials, and it positive impact on GDP for Indian tourism industry. Indian tourism sector need attention from the government in order to grasp its enormous capability for sustainable growth and development, there by opening an opportunity to contribute approximately more than \$100 billion to GDP by 2025. Indian tourism sector's total

contribution to Indian GDP is \$128 billion both directly and indirectly. From the below graph it is seen that CAGR of this sector is 4% in past 6 years. As per the council of WTT (World travel and tourism), it is needed that contribution from tourism sector TO Indian should be raised to \$230 billion at a CAGR of 7% by 2025.

Web: www.logicalcreations.org/stem | www.lcjstem.com | DOI: https://doi.org/10.47150



It is seen that tourism sector has direct impact on GDP. It contributes both directly and indirectly. However indirect benefits are also important while total contribution has been taken in to account to GDP. According to the world tourism council direct contribution of tourism sector to Indian GDP for next 10 years will be 6.4%. And while calculation is made by merging the both direct and indirect contribution, it is estimated that the contribution could touch \$230 billion by 2025 at 7% rate. By 2025 tourism sector will account for 29.020,000 jobs directly, an increase of 2.2% P.A. over the next 10 years. By 2025 tourism sector is forecast to support 45,566,000 jobs 9 % of total increase of 2.0% P.A. over the period.

V. DISCUSSION

The surge in the number of foreign nationals visiting India has led to a substantial growth of foreign exchange earnings. With rise in the incomes and inflating wallets, domestic tourists too have taken to travelling and exploring new places within the country. Their expenditure on leisure travel contributed 87.2% to the GDP of the travel and tourism industry in 2017. Domestic tourists too have learnt that there are many places within the country that fit within their budgets and help them revitalize.

VI. CONCLUSION

From the study we concluded that foreign exchange earnings and employment both are positively affected by the tourism sector. As it has multidimensional wings for sustainable economic development both the state and central government must take steps to make this sector more productive and profitable. In era of sustainability ecological concern should be taken into consideration in travel and tourism industry. Various bodies should come forward to contribute their effort for the betterment of this sector. Meanwhile from the analysis it is seen that in India, the number of foreign travelers is increasing. It disclosed a swelling drift excluding few years

throughout the period of study. It signifies that the Indian government is concentrating not only on earning and employment but also take care of sustainable developmental activities associated to tourism industry in India.

ACKNOWLEDGMENT

India must concentrate on Eco-tourism so as to preserve its cultural and natural perspective and can also practice sustainable development and growth in travel and tourism industry.

Focus must be initiated on comfortability and proper accommodations to the visitors so that they can enjoy and entertain them and at the same time sustaining and supporting the native culture must be kept in mind.

Additionally, since tourism is a multi-faceted action, and mainly a service industry, it is needed that Central and State governments, private sector and voluntary organizations, all these bodies should try to achieve ecological balance and growth as well as must pay attention to quality of service in tourism industry to make India world class in Travel and Tourism practices.



LC INTERNATIONAL JOURNAL OF STEM

Web: www.logicalcreations.org/stem | www.lcjstem.com | DOI: https://doi.org/10.47150

REFERENCES

- Archana Bhatia. (2013) Swot analysis of Indian tourism industry, international journal of application or innovation in engineering & management, volume 2, issue 12, December 2013.
- Chandrashekara, B., &Nagaraju, L. G. (2014).
 "Costal tourism in Karnataka", IMPACT: International Journal of Research in Humanities, Arts and Literature, Vol. 2(6), 57-72.
- Moradi, L., Mohamed, I., Yahya, Y., Karami, M. (2015). Effective elements on online marketing strategy in E-tourism industry, International Journal of Modern Electronics and Communication Engineering, Vol 3(1), 1-5.
- Madhusmita Mishra., and Prabina Kumar Padhi. (2011). emergence of tourism in the sustainable growth of India: an empirical analysis, volume no.1, issue no.8 ISSN 2277-1166.
- Centre, J. M. (2016) Economic impact of tourism in India, International Journal of Social Science, 5(1), 35-46.
- Dayananda.K.C, & D.S.Leelavathi. (2016). Tourism Development and Economic Growth in India. Journal Of Humanities And Social Science, 21(11). doi:10.9790/0837-2111084349.
- Hazra, G. (2018). Indian Tourism: Present and Future Scenarios. A Peer Reviewed Refereed Research Journal, III(II), 63-69.
- 8. Ministry of tourism. (2018). India Tourism Statistics 2018-Market Research Division.
- Mir, S. A. (2017) The Impact of Tourism Industry on Gross Domestic Product and Balance of Payments in India. International Journal of Economics & Management Sciences,7(1).
- Rani, V., & Gupta, R. (2016). Contribution of tourism industry in Indian economy. International Journal of Commerce and Management Research, 2(12), 125-128.
- 11. Annual Report 2017-18 (Ministry of Tourism).
- 12. India Tourism Statistics 2017.

- 13. World Travel and Tourism Council 'Travel and Tourism Economic Impact 2018 India'.
- Key Indicators of Domestic Tourism in India NSS 72nd Round.
- 15. Balaguer, J. and M. Cantavell-Jorda, 2002, "Tourism as a Long-run Growth Factor: The Spanish Case," *Applied Economics*, 34, No. 7 (May 202): 877-884.
- 16. Bezmen, Trisha, "Estimating the Impact of Tourism on Economic Development in Latin America," Paper presented at the Academy of Economics and Finance, Houston, TX, February 8-11, 2006.
- 17. Brau, R., A. Lanza, and F. Pigliaru, 2003, "How fast ar the Tourism Countries Growing? The Corss-Country Evidence, "CRENoS Centro Ricerche Economiche Nord Sud, working Paper, N0O3-09.
- Dritsakis, Nikolas, 2004, "Tourism as a Long-run Economic Growth Factor: An Empirical Investigation for Greece," *Tourism Economics*, 10 (3), (September 2004):305-316.
- 19. Durbarry, R., 2004, "Tourism and Economic Growth: The Case of Mauritius," *Tourism Economics*, 10, (3): 389-401.
- Eugenio-Martin, Juan Luis, Noelia Martin Morales, and Riccardo Scarpa, 2004, "Tourism and Economic Growth in Latin American Countries: A Panel Data Approach," FEEM Working Paper No. 26.2004.
- 21. Gunduz, Lokman and Abdulnasser Hatemi, 2005, "Is the tourism-led growth hypothesis valid for Turkey?" *Applied Economics*, (12): 499-504.
- 22. Nude, W.A. and A. Saayman, 2004, "The Determinants of Tourist Arrivals, in Africa: A Panel Data Regression Analysis," Paper prepared for the International Conference, Centre for the Study of African Economies, St. Catherine"s College, University of Oxford, 21-22, March 2004.
- Oh, C., 2005, "The Contribution of Tourism Development to Economic Growth in the Korean Economy, *Tourism Management*, 26 (1):39-44.
- 24. Proenca, Sara and Elias Soukiazis, 2005, "Tourism as an Alternative Source of Regional Growth in



LC INTERNATIONAL JOURNAL OF STEM

Web: www.logicalcreations.org/stem | www.lcjstem.com | DOI: https://doi.org/10.47150

Portugal,"Centro de Estudos da Uniao Europeia Faculdade de Economia da Unversidade de Coimbra, Discussion paper No 34.

- Ranis, G. 2004, Human Development and Economic Growth, Economic Growth Center, Yale University, Center Discussion Paper, NO. 887.
- Sinclair, M.T., 1998, "Tourism and Economic Development: A Survey," *Journal of Development Studies*, 34 (5): 1-51.
- Solow, R., 1956, "A Contribution to the Theory of Economic Growth," *Quarterly Journal of Economics*, 70:65-94.
- 28. Tosun, C., 1999, "An Analysis of Contributions International Inbound tourism to the Turkish Economy," *Tourism Economics*, 5:217-250.
- 29. Balaguer L., Cantavella-Jorda M. Tourism as a longrun economic growth factor: The Spanish case. Applied Economics. 2002; 34:877–884.
- Oh C.O. The contribution of tourism development to economic growth in the Korean economy. Tourism Management. 2005; 26:39–44.